





Bakewell Road, Long Eaton, Nottingham NGI0 INX

Price Guide £300-325,000 **Freehold**






A VERY WELL PRESENTED THREE BEDROOM DETACHED PROPERTY SITUATED ON A CUL-DE-SAC ON THE POPULAR FIELDS FARM ESTATE WITH EXTENDED OPEN PLAN KITCHEN DINER

It gives Robert Ellis great pleasure to bring to the market this attractive gable-fronted three bedroom detached home which has been very well maintained by the current owners. The property would ideally suit the first time buyer or growing family, wanting something within easy reach of Long Eaton and Sawley with plenty of amenities close-by. A particular feature of this property is the superb open-plan kitchen diner which has French doors opening to the enclosed rear garden, offering the home's ideal living space which is ideal for entertaining. An internal viewing is a must to fully appreciate the accommodation on offer.

The property benefits from modern conveniences such as gas central heating and double glazing and in brief comprises of an entrance hall, ground floor W.C, bay fronted lounge, open plan kitchen diner with breakfast bar and an extension into the garden room, the rear garden which is South East facing is fully enclosed with shed and summerhouse. To the first floor there are three good sized bedrooms and a four piece family bathroom which has been re-decorated, re-tiled and with special feature of sound system and LED mood lighting. Outside the property sits in an attractive spacious plot at the head of the cul-de-sac, to the front there is a block paved driveway offering off the road parking for up to four cars which leads you to the brick built integral garage. To the rear of the property, there is a delightful and good sized landscaped rear garden which as previously mentioned is South East facing.

Found on the popular Fields Farm development the property is close to the amenities and facilities provided by Long Eaton town centre and the surrounding area which includes the Asda and Tesco superstores along with numerous other retail outlets found along the High Street. There are schools for all ages, health care and sports facilities including West Park leisure centre and Trent Lock golf club and the excellent transport links include junctions 24 and 25 of the MI, East Midlands Airport, Long Eaton train station and the AS2 to Nottingham and Derby.





Entrance Hall

 $4'7 \times 3'3 \text{ approx} (1.40\text{m} \times 0.99\text{m approx})$

With an attractive composite front door, laminate flooring, ceiling light, radiator and alarm system, with door into:

Lounge

 $15'1" \times 12'9"$ approx (4.6m x 3.9m approx)

The bay-fronted lounge has uPVC double glazed window to the front, carpeted flooring, radiator, TV point, ceiling light, gas fireplace and surpound with slate hearth; with doors into the inner lobby and:

Kitchen Diner

 $13'9" \times 15'1"$ approx $(4.2m \times 4.6m$ approx)

The open plan kitchen diner has uPVC double glazed grey laminate flooring, grey wall-mounted tall radiator, two ceiling lights.

The kitchen area consists of a U-shaped breakfast bar with contemporary grey gloss wall and base units, with sage green brick gloss splash-back tiles, laminate rolled edge work top, the corner units have pull-out storage to make use of the space. Inset grey 1 1'2 sink and drainer with swan neck mixer tap. There is an integral dishwasher and space and plumbing for a washing machine, space for standing fridge freezer, integrated low-level fan assisted oven and integrated microwave. This is open to the:

Garden Room

 $11'1" \times 9'6"$ approx (3.4m × 2.9m approx)

With uPVC double glazed windows to the rear and side with inset blinds, with French doors opening onto the rear garden, with vaulted plastered ceiling, tall contemporary grey radiator, laminate flooring, ceiling light. TV pint.

Inner Lobby

 $7'6" \times 9'2" \text{ approx } (2.3 \times 2.8 \text{ approx})$

With composite back door to the rear garden with inset patterned glass, laminate flooring, under-stairs cupboard and doors to the kitchen, door to the downstairs w.c and door into the lounge.

Downstairs W.C.

 $3'3" \times 5'2"$ approx (Im \times 1.6m approx)

With uPVC double glazed window to the rear, laminate flooring, low flush W.c, chrome towel radiator, wall mounted sink and ceiling light.

First Floor Landing

 $7'10" \times 8'6"$ approx (2.39m × 2.59m approx)

With uPVC double glazed window to the side elevation, ceiling light, coving and doors to the three bedrooms and shower room

Bedroom One

 $12'9" \times 8'6" \text{ approx } (3.9m \times 2.6m \text{ approx})$

With uPVC double glazed window to the front elevation, radiator, ceiling light, carpeted flooring.

Bedroom Two

 $II'I'' \times 8'I0''$ approx (3.4m × 2.7m approx)

With uPVC double glazed window to the rear elevation, radiator, ceiling light, carpeted flooring, in-built storage cupboard and fitted wardrobes.

Bedroom Three

 $8'10" \times 6'7"$ approx (2.69m × 2.01m approx)

With uPVC double glazed window to the front elevation, radiator, ceiling light, carpeted flooring.

Bathroom

 $7'6" \times 5'10" \text{ approx } (2.29m \times 1.78m \text{ approx})$

With uPVC double glazed patterned window to the rear elevation, laminate flooring, panelled bath with hand held shower, pedestal sink with mixer tap, chrome towel radiator, grey tiled to the ceiling, mirrored LED cabinet, enclosed corner shower unit with electric shower, low flush W.C, LED recessed spotlight with inbuilt mood lighting which can change colour and in-built sound system speakers which can be Bluetooth controlled and extractor fan

Outside

To the front, there is a block-paved driveway for at least 3 vehicles with mature shrubs and trees providing privacy and a lawned area.

To the rear, the fenced and enclosed garden offers a serene space with lawn, patio, shed and summerhouse. With a gate to the right hand side to the front of the property.

Garage

8'6"" x 16'8" approx (2.59m" x 5.08m approx)

The garage has an up and over door with lighting and power.

Directions

Proceed out of Long Eaton along Main Street and at the Tappers Harker island continue straight over and into Fields Farm Road. Take the turning onto Bosworth Way and turn right into Bakewell Road. The property sits at the head of the cul-de-sac. 8399|G

Council Tax

Erewash Borough Council Band C

Additional Information - Agents Notes

Electricity – Mains Supply

Water – Mains Supply

Heating – Gas Central Heating – Connected to Mains Supply

Septic Tank - No

Broadband - Openreach, Virgin Media

Broadband Speed - Superfast - 1000 Mbps (Highest available download

speed) 220 Mbps (Highest available upload speed)

Phone Signal – All 4G, most 3G & 5G available

Sewage - Mains Supply

Flood Risk – No flooding in the last 36 years

Low risk of flooding

 $Non-Standard\ Construction-No$

Any Legal Restrictions – No

Other Material Issues – No



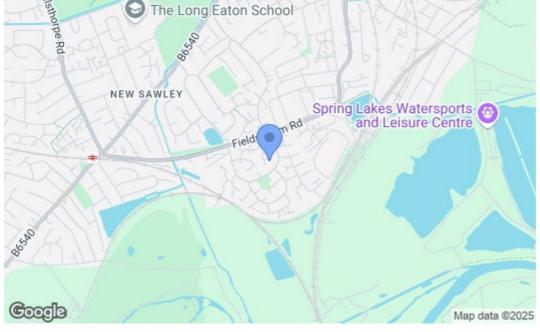


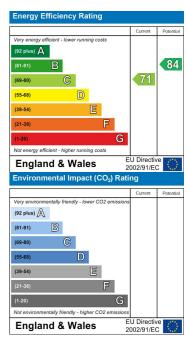












These details are for guidance only and complete accuracy cannot be guaranteed. If there is any point, which is of particular importance, verification should be obtained. All measurements are approximate. No guarantee can be given with regard to planning permissions or fitness for purpose. No apparatus, equipment, fixture or fitting has been tested.