Robert Ellis

look no further...







Oakfield Road Stapleford, Nottingham NG9 8FF

Offers Over £155,000 Freehold

A TRADITIONAL TWO DOUBLE BEDROOM MID TERRACED HOUSE.



This surprisingly spacious property comes to the market in a ready to move into condition and would be ideal for a first time buy.

Features include gas fired central heating served from a combination boiler and double glazed windows throughout.

Further features include an open plan dining kitchen which enjoys aspects over the attractively landscaped rear gardens.

Situated in this quiet residential suburb, yet within walking distance of Stapleford town centre, offering a wide variety of shops and amenities. There is a regular bus service close by and local junior school.

Viewing recommended.





ENTRANCE HALL

uPVC double glazed front entrance door, stairs to the first floor. Door to lounge.

LOUNGE

 $11'2" \times 10'10" (3.41 \times 3.32)$

Contemporary wall mounted flame effect fire. Radiator, double glazed window to the front.

DINING KITCHEN

 $14'1" \times 11'0" (4.3 \times 3.37)$

Range of modern fitted wall, base and drawer units with contrasting work surfacing and inset one and a half bowl sink unit with single drainer. Electric cooker, plumbing and space for washing machine, integrated fridge/freezer. Radiator, understairs store cupboard, double glazed windows and door to rear garden.

FIRST FLOOR LANDING

Radiator, doors to bedrooms and bathroom.

BEDROOM ONE

 $14'9" \times 11'3" (4.52 \times 3.43)$

Overstairs store cupboard, radiator, double glazed window to the front.

BEDROOM TWO

10'11" reducing to 9'9" \times 9'5" (3.33 reducing to 2.98 \times 2.89)

Cupboard housing 'Logic' gas combination boiler (for central heating and hot water). Radiator, double glazed window to the rear.

BATHROOM

 $7'6" \times 4'2" (2.3 \times 1.29)$

Three piece suite comprising wash hand basin with vanity unit, low flush WC, bath with electric shower over. Partially tiled walls, radiator, double glazed window.

OUTSIDE

Fenced-in front garden with ornamental shrubs. Shared passageway to the side of the house with gate leading to the rear garden. The rear garden is enclosed and comprises a patio area, dwarf brick garden wall and pathway leading through to the main garden which is laid to lawn and

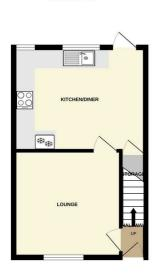
flanked with various shrubs. At the foot of the plot, there is a deep shrub bed and galvanised steel garden shed.

DIRECTIONS

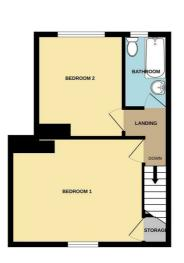
From our Stapleford Branch on Derby Road, proceed in the direction of Sandiacre, turning almost immediately right onto Warren Avenue. Follow the "S" bend onto the continuation of Warren Avenue then towards the end of the road, turn right onto Oakfield Road. Follow the road along and the property can be found on the right hand side, identified by our For Sale board.







GROUND FLOOR



1ST FLOOR

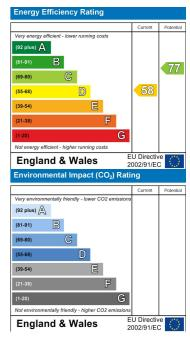




Whist every attempt has been made to ensure the accuracy of the floorpian contained here, measurement of doors, windows, rooms and any other terms are approximate and no recognishilly is taken for any error omission or mis-statement. This plan is for itsistrative purposes only and should be used as such by any propertive purchaser. The services, systems and appliances shown have to been tested and no guaranto as to their operability or efficiency can be given.

As to their operability or efficiency can be given.





These details are for guidance only and complete accuracy cannot be guaranteed. If there is any point, which is of particular importance, verification should be obtained. All measurements are approximate. No guarantee can be given with regard to planning permissions or fitness for purpose. No apparatus, equipment, fixture or fitting has been tested.